

Analyzing and disentangling molecular interactions in ultra-complex mixtures Effects, structures and properties of/in complex mixtures; separation of complex mixtures

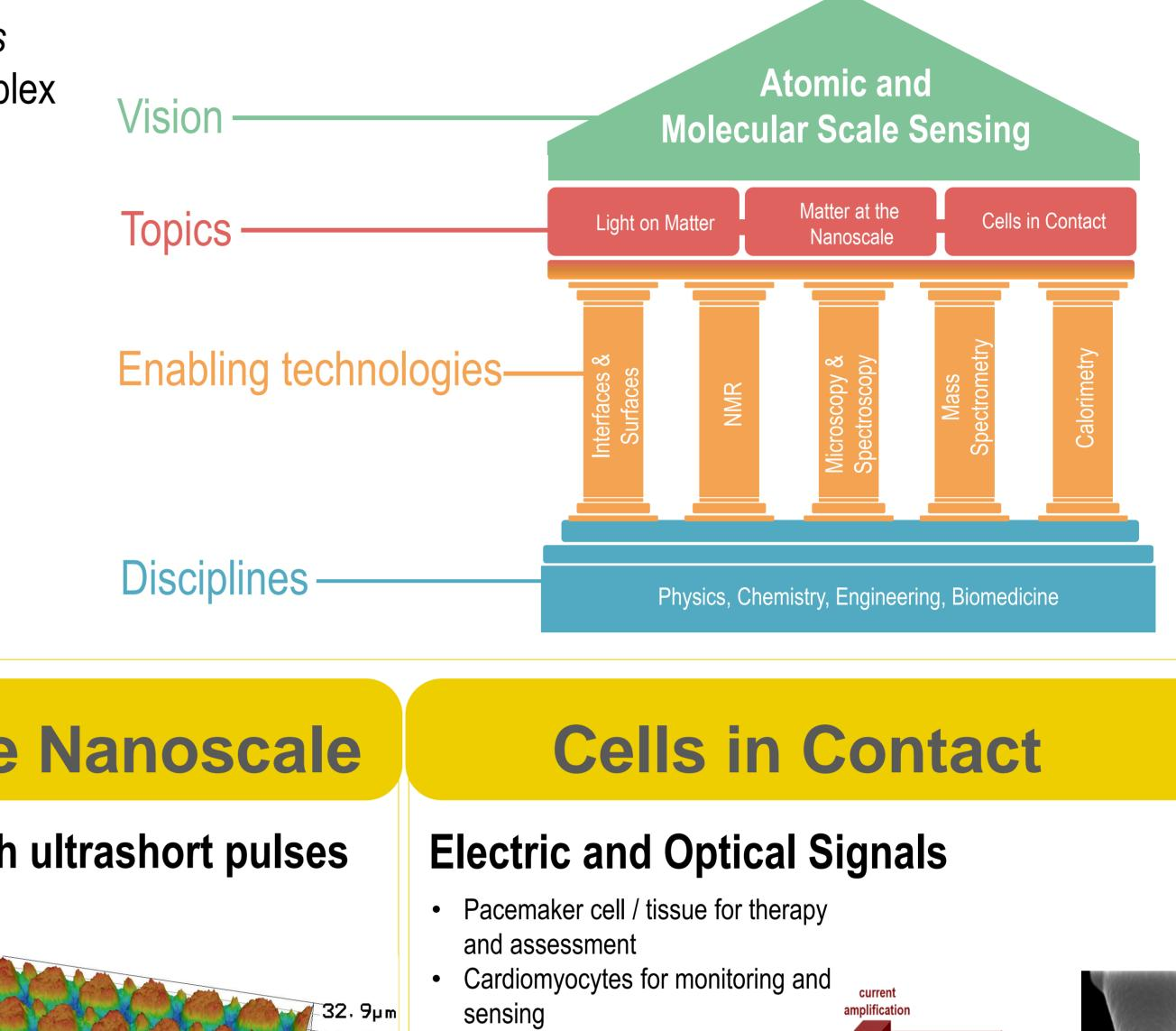
# **Quantum Sensing**

Sensing of nanoobjects such as clusters, nanostructures and biological components

Biomolecular complexes, imaging of quantum systems nanomaterials via NMR, TEM/ EELS


## **Cellular Sensing**

Local cellular response to external stimuli Cells as sensors for molecules, nanoobjects and light landscapes



Electric and mechanical stimulation for differentiation of cells and tissues

• Photoconversion and optogenetics

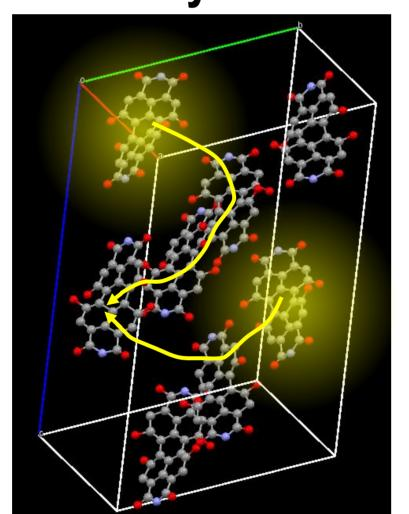


xy scan table

# **Light on Matter**

# **Excitons in low dimensional systems**

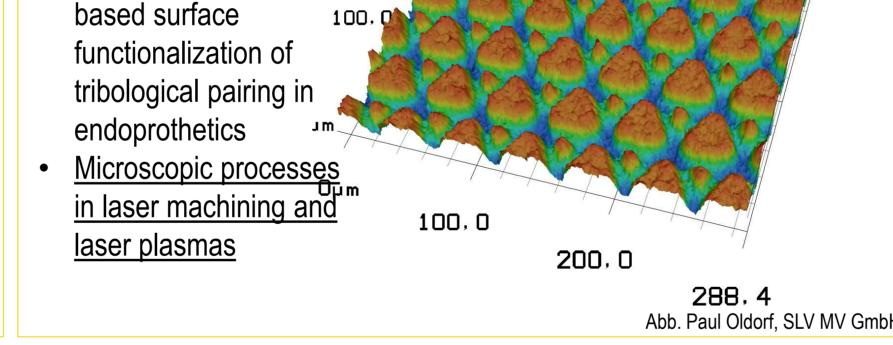
- Guided excitons in nanoparticlesmolecule aggregate architectures
- Design of exciton properties using 2D heterostructures and nanoparticles
- Electronic dynamics in molecular layers from high harmonic spectroscopy Exciton mobilities and dynamics from time-resolved spectroscopy



# Matter at the Nanoscale

# **Microstructuring with ultrashort pulses**

• Machining of thermally sensitive materials (e.g. stents, polymers) Ultrashort laser pulse-

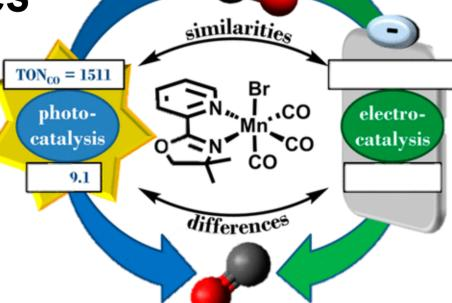




### Photoprocesses for environmental

#### friendly technologies

- Metal complexes as photosensitizers
- Photocatalysis for solar fuels
- Controlling the photoionization of complex molecular systems for mass spectrometry



# Chemically structured surfaces and

#### membranes

- Morphology, composition and toxicity of exhaust particles from combusted marine diesel
- Efficient particle filters and gas scrubbers for marine diesel exhaust gases
- Dispensing technology for filter membrane assembly

# **Nanoparticles-cell Interaction**

- Uptake of nanoparticles in organelles and cells
- Influence of nanoparticles surface and chemistry on cellular reactions
- Cells as sensors for nanoparticles Abb. AG Zimmermann

z scan

electrodes

nano pipette

ive cells in medium

Abb. AG Speller

ACS Catal. 2019, 9, 3, 2091-2100

in Mecklenburg-Vorpommern 2014-2020

- Imaging of biological structures by nonlinear transfer
- Focussing Lens 30 nm Gold-Target

### **Electronic properties of nanostructures**

- Functional and chemically protected and sensors
- Low-dimensional optoelectronic materials exploiting quantum effects for new device types

### **Designed Surfaces**

- with structured
- Drug-delivery depots on implant surfaces

